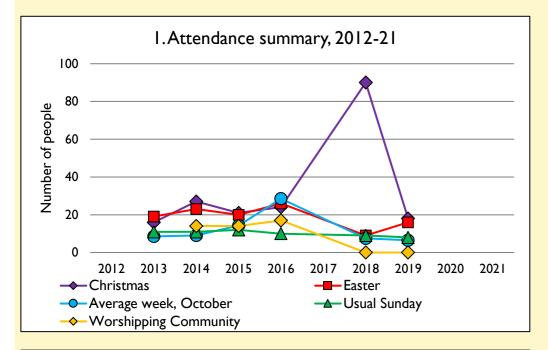
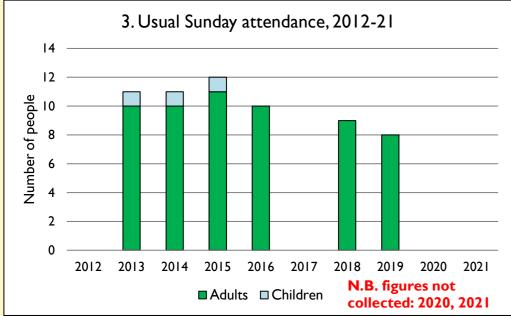
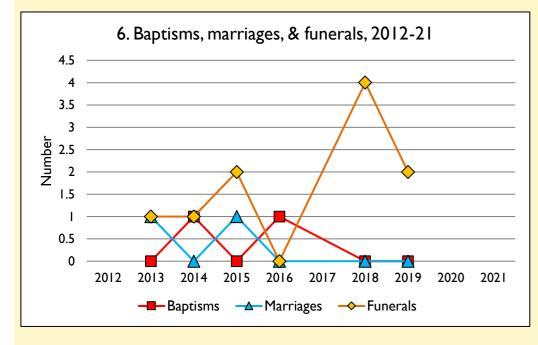
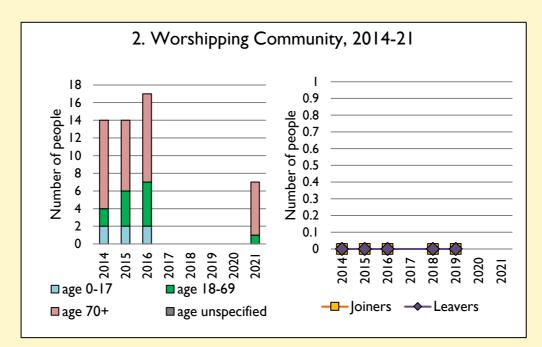
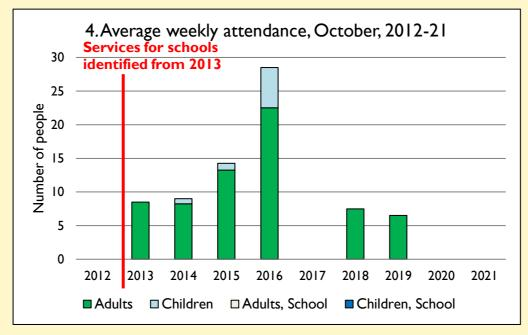
Dashboard for the parish of Gressingham: St John the Evangelist in the Deanery of Tunstall

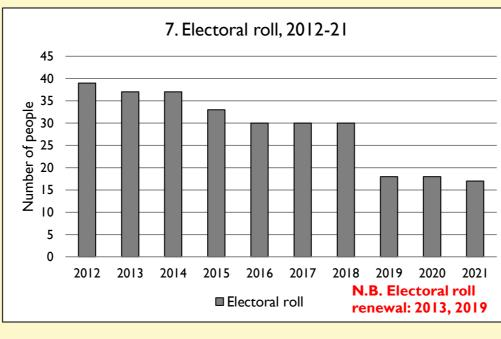




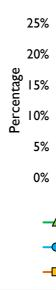








For more detailed census & deprivation info: see http://arcg.is/IRaS4CS https://www.churchofengland.org/researchandstats and http://www2.cuf.org.uk/poverty-england/poverty-map Number of churches in parish (2022): I Parish code: 530301



Variations in attendance from year to year may be the result of changes in the number of churches that submitted returns, or changes in parish/benefice structure. Number of churches included in returns: 2012 1; 2013 1; 2014 1; 2015 1; 2016 1; 2017 0; 2018 1; 2019 1; 2020 0; 2021 1. Produced by the Research and Statistics Unit, Church House, Great Smith Street, London SWIP 3AZ. Date of production: 25/5/22. Every effort has been made to ensure that data are reliable. We would be pleased to be notified of any significant errors or omissions by email to statistics.unit@churchofengland.org

Parish census and deprivation summary

Parish population (2018): 155			
	Parish	Diocese	National
% aged 0-17	14%	21%	21%
% aged 18-44	17%	35%	37%
% aged 45-64	40%	26%	25%
% aged 65 & over	2 9 %	18%	۱6%
% Christian	73%	67%	59%
% non-Christian religion	0%	9%	9%

Parish deprivation rank (IMD, 2019): 10150

(1=most deprived parish in the Church of England, 12,307=least deprived)

5. Percentage children, 2012-21 2012 2013 2014 2015 2016 2017 2018 2019 2020 2021 → Usual Sunday (aged <16)</p> -O-Average week, October, excluding school services (aged < 16)

This dashboard contains figures as submitted by churches currently in the parish Attendance statistics: taken from annual Statistics for Mission returns.

Average weekly attendance: attendance at Sunday and midweek church services & fresh expressions in October; Figs 1 & 5 do not include attendance at services for schools. Easter: Easter Eve & Easter Day; Christmas: Christmas Eve & Christmas Day. Baptisms: all baptisms & thanksgivings.

Marriages: marriages and services of prayer & dedication after civil marriages.

Funerals: those held in church & at crematoria/cemeteries.

Because of pandemic-related church closures, Easter figures were not collected in 2020.

Census data: taken from the 2011 national Census and the 2018 population update. Deprivation statistics: IMD taken from the English Indices of Deprivation, published by the Ministry of Housing, Communities & Local Government, Sept 2019.

The above statistics have been mapped onto parish boundaries so are approximations. For more information, see:

https://www.churchofengland.org/researchandstats

Follow us on Twitter: @cofestats

